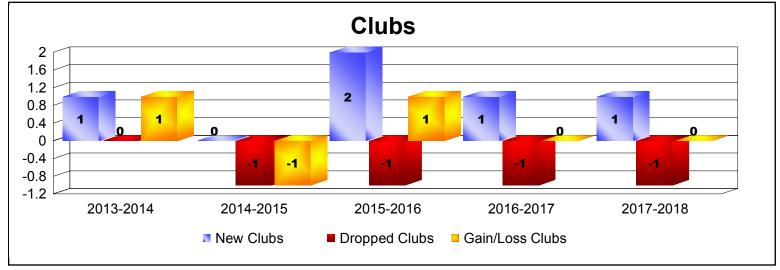
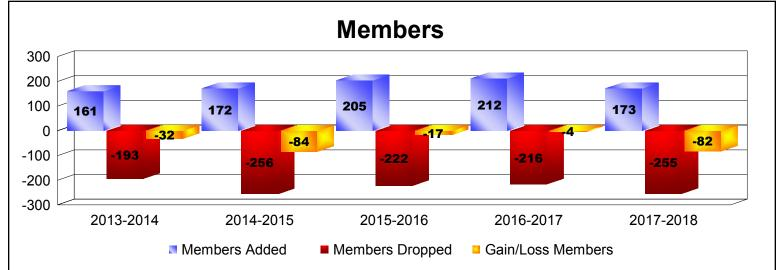
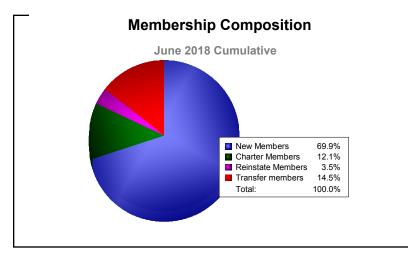
District 103 N

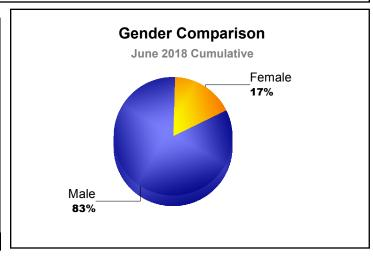
As of June 2018 Cumulative

Year	New Clubs	Dropped Clubs	Gain/ Loss Clubs	New Members	Charter Members	Reinstate Members	Transfer Members	Total Member Added	Total Members Dropped	Gain/ Loss Members
2013-2014	1	0	1	122	22	5	12	161	-193	-32
2014-2015	0	-1	-1	140	0	7	25	172	-256	-84
2015-2016	2	-1	1	148	41	9	7	205	-222	-17
2016-2017	1	-1	0	166	29	4	13	212	-216	-4
2017-2018	1	-1	0	121	21	6	25	173	-255	-82
Average	1	-1	0	139	23	6	16	185	-228	-44









MBR0065 Page 1 of 1 8/27/2018 9:22:04AM